DOĞAN BURDA

INVESTOR PRESENTATION – FEB 2018





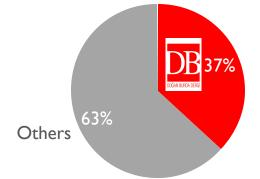


DOĞAN BURDA: LEADING MAGAZINE GROUP IN TURKEY

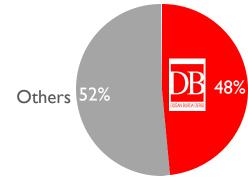
- IV of Doğan Holding & Burda GmbH, which are the leading media players.
- Diverse portfolio with well-known and leading brands with 75 publications (monthlies, weeklies and various other magazines).
- Focusing on digital activities for securing long-term audience: 28 web sites and 20 tablet and mobile application.
- DB maintains #I position with a market share of 37% in magazine circulation & 48% in magazine ad market in 2017.
- Net cash position of TLI3.3 mn as of FYI7end

1 Magazine Company in Turkey

Turkish magazine circulation



Turkish magazine ad market



^{*} Ad revenues = Reported ad revenues plus IAS adjustments & reclassifications.



WIDE SELECTION OF MAGAZINES FOR EVERY TASTE

Doğan Burda offers a broad portfolio of magazines to suit everyone













INTERNATIONALLY RECOGNIZED BRANDS & LICENSES

Magazine	Licensor
Auto Show	Axel Springer Auto-Verlag GmbH
Burda	Verlag Aenne Burda GmbH & Co.
Capital	Grüner + Jahr International Magazines GmbH
Elle & Elle Decoration	Hachette Filipacchi Presse S.A.
Maison Francaise	Cote Maison
Hello	Hola, S.L.
Chip & Level	Chip Holding GmbH
Popular Science	Bonnier International Magazines AB
Diabetic Living	Meredith Corporation
The Rake	The Rake Pte. Ltd.

 Doğan Burda takes advantage of various internationally recognized licenses under its portfolio.

DB DOĞAN BURDA DERGI

DIGITAL ACTIVITIES











Dergilik

Continue to focus on digital activities; currently there are 17 brands' digital websites and/or tablet versions.

- The company continuously renew its magazine websites and relaunch if necessary
- Telecommunication Company's mobile e-mag app started to be used as a new revenue channel:
 - The number of eMagazine downloads exceeds 600K monthly on Turkcell Dergilik
 - Turk Telekom has became a new partner for e-mag app.
- Doğan Burda's websites has around 10 mn monthly UV in total.

Sources: Google Analytics, Dergilik



MILESTONES OF DOĞAN BURDA

Doğan Burda was incorporated in 1988 under the name of Hürgüç Gazetecilik

The Company changed its title Doğan Burda Rizzoli Dergi Yayıncılık

Burda Group took over Rizzoli Group's shares

1988

1998

2000

2005

Became JV of Doğan Group & Burda RCS International Holding GmbH Listed in Borsa Istanbul Stock Exchange in March 2000 The Company changed its title Doğan Burda Dergi Yayıncılık ve Paz.A.Ş.

DB DOĞAN BURDA DERGI

JV OF DOĞAN GROUP & BURDA GMBH



- Doğan Group, founded by Aydın Doğan, is one of the leading groups in Turkey with almost 60 years of experience.
- Doğan Group is the leading media group in Turkey; fully integrated and 40 years of long-standing position in the sector.
- In addition to media, Doğan Group companies play a pioneering role in a wide range of sectors, which include the energy, retail, industry as well as trade, tourism and financial services.

Hubert Burda Media

- Hubert Burda Media Group (HBM), a global player with an international reputation, is one of the largest corporations of Germany.
- A family enterprise with a history spanning over 100 years, Hubert Burda Media combines tradition and innovation. Today, the corporation is one of Germany's largest media companies with an international presence and a global reputation.



* The company sold

an asset worth US\$10

mn (TL21 mn) in June

2014; US\$2 mn was

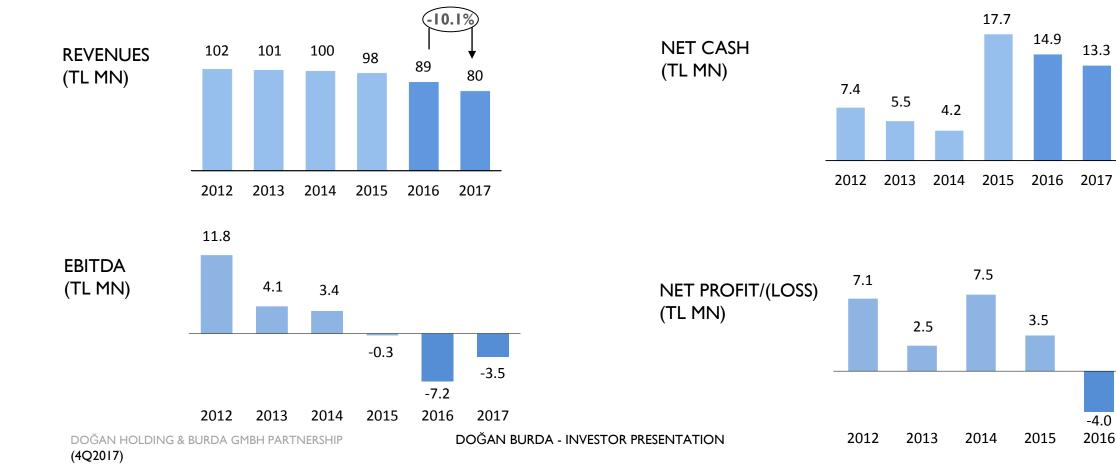
payment, while the remaining portion was received in 2015.

taken in advance

-1.7

2017

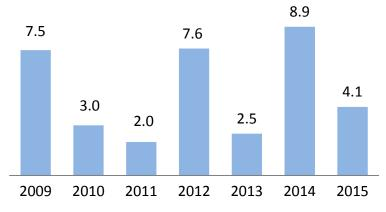
FINANCIAL SUMMARY



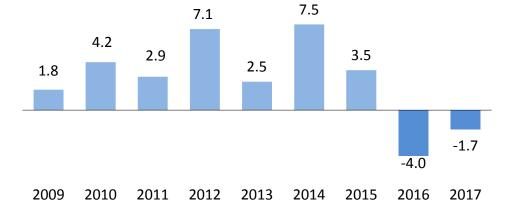


DIVIDEND HISTORY & STOCK PERFORMANCE

Gross Cash Dividend Paid (TL mn)



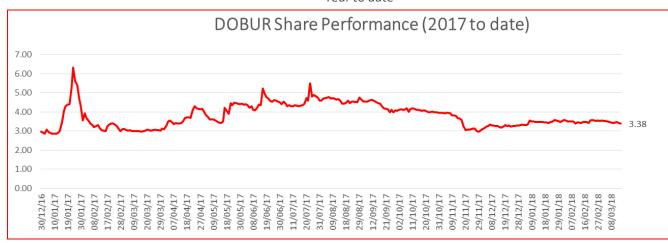
Net Profit (TL mn)



- Doğan Burda has been trading on Borsa Istanbul since March 28, 2000 with a ticker <DOBUR>.
- Distributed dividend straight up until 2016, where the company generated net loss.

DOBUR		15-Mar-18
Share Price		3.38 TL
# shares (mn)		19.6
TL/US\$		3.89
Market Cap		66.1 mn TL
Warket Cap		17.0 mn \$
Free-float		6.55%
Avg. Daily Volume (3 mths)		0.5 TL mn
52 week price (low - high)	2.96 TL	5.50 TL
Share Performance	DOBUR	Rel. to BIST100
Monthly	-1.7%	-4.0%
YTD*	1.8%	0.2%

^{*} Year to date

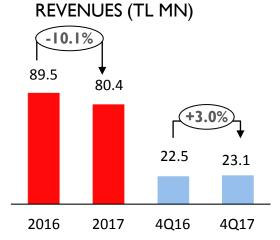


FINANCIAL REVIEW

2017 FINANCIALS

HIGHLIGHTS OF 2017

- DB's total revenues in FY17 declined due to low circulation figures as a result of ceased and shifted magazines and drop in ad revenues in 2017. But, revenues realized 3% yoy growth in 4Q17.
- Improvement in COGS could not totally offset the decline in revenues and EBITDA loss was TL3.5 mn in FY17. In 4Q17, EBITDA came in at TL2 mn, vs. loss of TL4 mn in 4Q16, owing to revenue increase & cost savings.
- Net loss in FY17 was TL1.7 mn vs. net loss of 4,0 mn in FY16. But, net profit of TL2.5 mn attained in 4Q17.
- The company maintained a net cash of TL13.3 mn as of 2017-end.



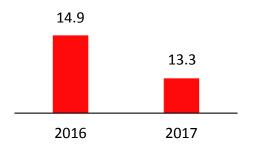




EBITDA (TL MN)



NET CASH (TL MN)



TURKISH MAGAZINE MARKET

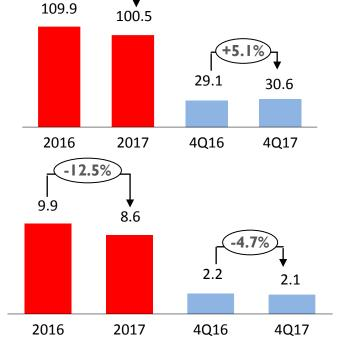
■ DB's ad revenues increased by 7.4% in 4Q17 yoy, above the Turkish magazine ad market growth of +5.1%.

Doğan Burda decided to cease publishing some titles among its portfolio due to cost efficiencies and optimization in

2016. This led to a yoy decline in overall circulation figures in 2017.

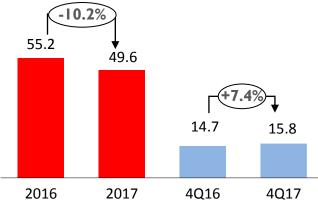
Turkish Magazine Ad Market (TL mn)

Turkish Magazine net Circulation (mn units)

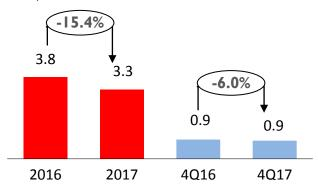


Doğan Burda Ad Revenues* (TL mn)

Doğan Burda Net Circulation (mn units)



*Ad revenues = Reported ad revenues plus IAS adjustments & reclassifications.





DIGITAL ACTIVITIES IN 2017









www.capital.com.tr

Dergilik

https://wolfteam.level.com.tr/

Burda Youtube Channel

- The number of eMagazine downloads is more than 600K monthly on Dergilik
- Elle.com.tr, Evimdergisi.com.tr, Heygirl.com.tr, Capital.com.tr, İstanbullife.com.tr, has been re-launched.
- Burda sewing course channel was created on Youtube and reached 11 K subscribers https://www.youtube.com/c/BurdaDergisiTR
- Level Wolfteam Special Digital Edition launched, and game keys delivered within the issue. https://wolfteam.level.com.tr/
- Elle Beauty Box released and all boxes were sold out. Elle Beauty Box 2 released https://beautybox.elle.com.tr/
- Content marketing activities became a major business area.
- On web sites approximately 10 mn monthly unique visitors in total.

REVENUE & COST BREAKDOWN

- Due to low circulation figures as a result of ceased and shifted magazines and negative trend of ad market total revenues declined in FY17.
- Despite the negative impact of 23.3% depreciation of TL against Euro in FY17, cost controls led to an improvement in COGS by 14.6%.
- Recovery in operating expenses was 11.3% yoy in FY17.
- Better 4Q17 results: with support of ad revenue growth and decline in COGS & operating expenses; EBIT reached +1.8 mn in 4Q17 vs loss of TL3.8 mn in 4Q16.

D (TI)	FVI	EVIZ	CL V V	4017	4017	
Revenues (TL mn)	FY16	FY17	Chg. YoY	4Q16	4Q17	Ch.%
Total Revenues	89.49	80.44	-10.1%	22.45	23.13	3.0%
Advertising	53.19	47.88	-10.0%	14.10	15.25	8.2%
Circulation	31.31	26.68	-14.8%	7.24	6.86	-5.3%
Other	4.98	5.87	17.9%	1.11	1.02	-8.5%
Cost of Goods Sold (-)	56.02	47.82	-14.6%	15.58	12.36	-20.7%
Production Costs	22.40	18.01	-19.6%	5.70	4.88	-14.3%
Depreciation	0.36	0.31	-13.4%	0.09	0.08	-11.5%
Other Costs	33.26	29.49	-11.3%	9.80	7.40	-24.4%
Gross Profit	33.46	32.62	-2.5%	6.88	10.77	56.6%
Operating Expenses (-)	41.55	36.86	-11.3%	10.70	8.95	-16.4%
Marketing, Sales & Distribution	29.45	28.69	-2.6%	6.60	7.09	7.4%
General Administrative	12.10	8.17	-32.4%	4.10	1.86	-54.6%
EBIT	-8.1	-4.2	-47.5%	-3.8	1.8	n.m.

BALANCE SHEET SUMMARY

in TL mn	Dec 31, 2016	Dec 31, 2017
Cash & Cash Equivalents	14.9	13.3
Financial Debt	-	-
Net Cash	14.9	13.3
Total Assets	54.2	51.2
Shareholders' Equity	26.5	23.1

 Net cash position was TL13.3 mn as of 2017-end; maintains sufficient liquidity cushion to meet any short-term operational funding.

FURTHER STRATEGIES

Digita

Concentration on customized video shootings

Improvement by branded content & native ad channels

Growth in e-copy downloads

New Sources of Revenues

Focusing on event activities in terms of related channel to strengthen 360 degree publishing

Print

Focusing on feasible fields of the gaps of market both in terms of ad and circulation to launch periodicals & seasonals.

INCOME STATEMENT SUMMARY

 Successfull 4Q17 results in terms of revenue and profitability.

Income Statement Summary (TL mn)	2016	2017	Ch.%	4Q16	4Q17	Ch.%
Net Sales	89.49	80.44	-10.1%	22.45	23.13	3.0%
Cost of Goods Sold (-)	56.02	47.82	-14.6%	15.58	12.36	-20.7%
Gross Profit	33.46	32.62	-2.5%	6.88	10.77	56.6%
Operating Exp. (-)	41.55	36.86	-11.3%	10.70	8.95	-16.4%
Operating Profit/(Loss)	(8.08)	(4.24)	-47.5%	(3.82)	1.83	n.m.
Other Operating Income/(Exp.)	3.78	2.18	-42.4%	2.65	1.12	-58.0%
Income/(Exp.) from Investing Activities	0.01	0.08	n.m.	0.00	0.07	n.m.
Operating Profit/(Loss) before Finance Exp.	(4.30)	(1.98)	-53.9%	(1.17)	3.01	n.m.
Net Profit/(Loss)	(3.98)	(1.68)	-57.8%	(0.71)	2.49	n.m.
EBITDA	(7.16)	(3.47)	-51.6%	(3.66)	2.00	n.m.

DB OĞAN BURDA DERGI

NOTICE

Doğan Burda Dergi Yayıncılık ve Pazarlama A.Ş.("Doğan Burda") has prepared this Presentation (the "Presentation") for the sole purpose of providing information (the "Information") relating to Doğan Burda. This presentation includes information based on publicly available data and/or data provided by Doğan Burda and Doğan Şirketler Grubu Holding A.Ş. management gathered at the time of writing and are subject to change without notice. This Presentation and/or the Information is confidential and cannot be copied. disclosed or distributed to any person and is being provided to you solely for your information.

This Presentation and/or the Information do not constitute or form part of any offer or invitation to sell or issue, or any solicitation of any offer to purchase or subscribe for, any securities of Doğan Burda, nor shall it or any part of it nor the fact of its distribution form the basis of, or be relied on in connection with, any contract or investment decision. No reliance may be placed for any purposes whatsoever on the Information contained in this Presentation or on its completeness, accuracy or fairness. The Information in this Presentation is subject to verification, completion and change. No rebook or warranty is made by Doğan Burda or the Shareholders or any of their respective advisers or any of their representatives as to the accuracy or completeness of the Information and no liability is accepted by any such person for any such Information or opinion or for any loss howsoever arising from any use of this Presentation or the Information.

Investors and prospective investors in securities of any issuer mentioned herein are required to make their own independent investigations and appraisal of the business and financial condition of such company and the nature of the securities. Any decision to purchase securities in the context of a proposed offering of securities, if any, should be made solely on the basis of information contained in an offering circular published in relation to such an offering.

All statements other than statements of historical facts included in this Presentation, including, without limitation, those regarding our financial position, business strategy, plans and objectives of management for future operations (including development plans and objectives relating to our products), are forward-looking statements. Such forward-looking statements involve known and unknown risks, uncertainties and other factors which may cause our actual results, performance or achievements to be materially different from any future results, performance or achievements expressed or implied by such forward-looking statements. Such forward-looking statements are based on numerous assumptions regarding our present and future business strategies and the environment in which we will operate in the future. Further, certain forward-looking statements are based upon assumptions of future events which may not prove to be accurate. The forward-looking statements in this Presentation speak only as at the date of this Presentation.

THANK YOU

For further information, please contact:

Hakan Kaya

Head of IR & Financial Controlling Manager

Email: hakan.kaya@doganburda.com

Tel: +90 (212) 410 36 54 Fax: +90 (212) 410 35 81

DOĞAN BURDA DERGİ YAYINCILIK VE PAZARLAMA A.Ş.

Trump Towers 34387 Şişli

İstanbul

Tel: +90 (212) 410 32 00 www.doganburda.com